

# Directorate of Water Resources Management

Review of Sector Performance
Report 2017/18
By
Director, WRM

Date: 18th -September-2018

1



## Priority interventions for the DWRM FY 2017/18

- ☐ Development of a quality control system for data management, Prepared road map for establishment of a modelling unit and Completed the flood management Action Plan Nyamwamba
- ☐ Coordinating and active participation of Uganda in transboundary water resources management programmes under the NBI, LVEMP, (EAC)/Lake Victoria Basin Commission, AMCOW and IGAD
- ☐ Implementation of the National Water Quality Management Strategy

## Priority interventions for the DWRM FY 2017/18



- ☐ Continue to improve water resources regulatory framework and Implementation of the strategy for compliance and enforcement of water laws and water permit conditions
- ☐ Implementation of catchment based water resources management through the 4 WMZs

- ☐ Establishment of Water Resources Institute
- ☐ Provide support to the Water Policy Committee

#### Physical Performance FY 2017/18



- Water Policies and laws: The revised Water Policy and amendments to the Water Act were submitted to Cabinet for approval
- □The first ever Water and Environment Week was held in March 2018; attended by over 400 participants
- □Non-Tax Revenue of 608.1m was collected FY 2017/18 from sales of data, information and specialised services inclusive of water use fees compared to 528.83m in FY 2016/17

### Operationalization of the Water Resources Institute

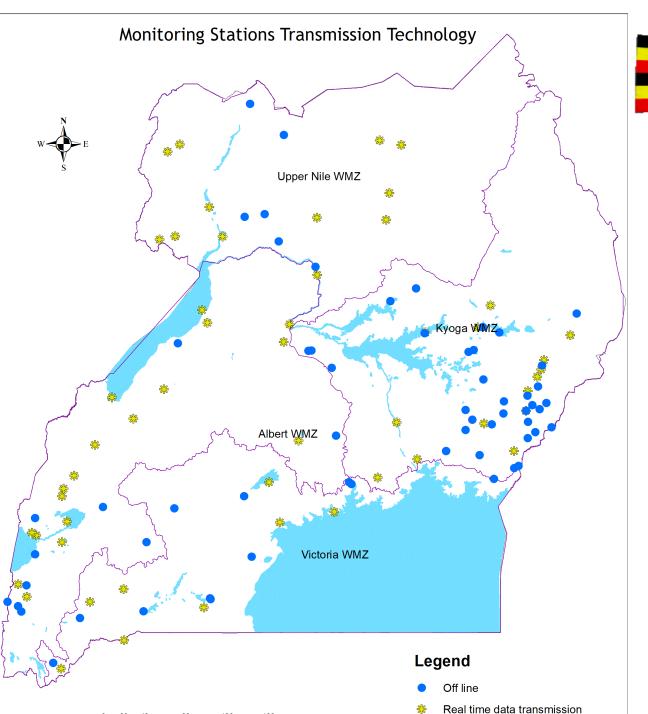


- □Launched on 21 March 2018 by the Prime Minister of the Republic of Uganda.
- □ Four training courses have since been conducted in different areas:
  - □Pumping test targeting drillers,
  - Monitoring and Evaluation for MWE staff,
  - □Catchment management approach and procedures for WMZ staff,
  - □Water governance and international water law for participants from a number of African countries
- □Some Support for the Institute, amounting to USD0.6Mil, has been received from World Bank through the Korea Trust Fund for 2 years

### Achievements under monitoring and assessment

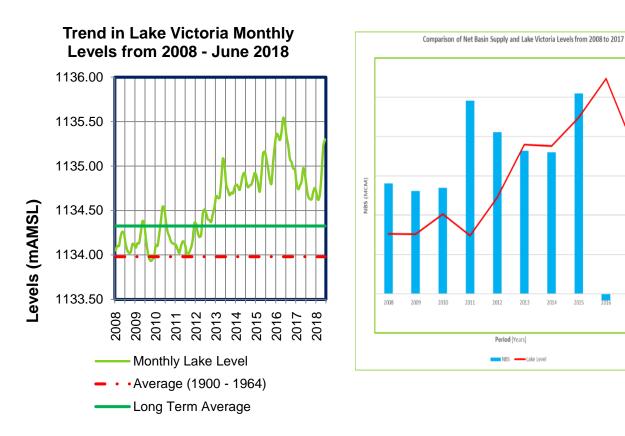


- ☐ Monitoring of surface water (48 stations) and groundwater (30 stations) resources
- □Upgraded stations to transmit data in real time (telemetry) 32 surface water & 17 groundwater)
- □Improved access to data for Development projects designs and development;
  - ✓UNRA design of ferry routes navigation routes for Kiyindi - Buvuma and Bukungu, Kabermaido in in Lakes Victoria and Kyoga respectively;
  - ✓MWE/MAAIF Sipi and Sironko irrigation scheme
  - ✓Katonga Catchment management plan
  - ✓MEMD for HPP River Agago and R. Nyahuka





#### Lake Victoria Water Levels



The graph shows seasonal fluctuations of L. Victoria,

Comparison pf Net Basin Supply and L. Victoria Levels from 2008-2017

1135

1134.8

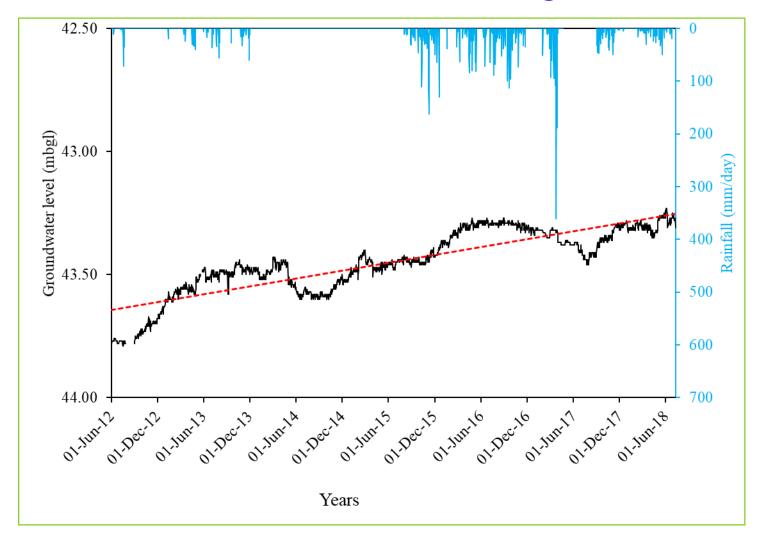
1134.6 🗒

1134.4

1134.2

1134

#### Ground water level fluctuation at Kimengo in Masindi



#### Achievements under Water Quality Management

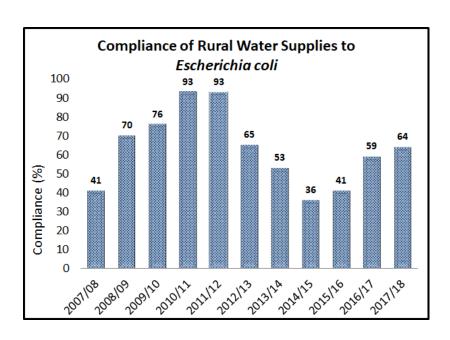


S	SN .	WQMD Activity	Planned	Achieved	Performance (%)
	1	Monitoring network	119	82	68
	2	Samples from WMZs	1,600	1,910	120
	3	Samples from NWQRL	2,400	3,092	129
	4	Non Tax Revenue	80 million	135 million	170



#### Performance Indicator No.5

#### **Rural Water Supply Trends**



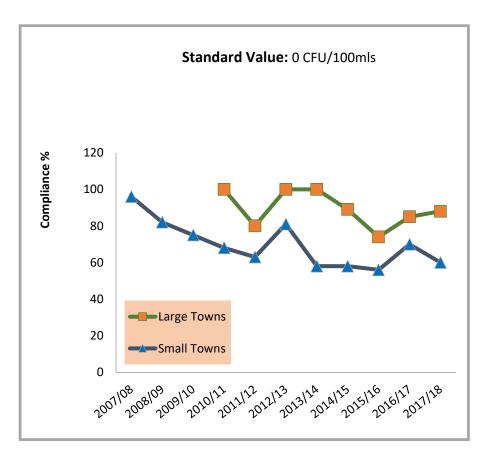
### Factors affecting rural water quality

- a. Technologies that supply consistently poor quality water
- b. Poor storage methods
- c. Poor sanitation and Hygiene
- d. Poor Operation and Maintenance
- e. Poor Siting
- f. Poor water quality due to natural factors



#### **Urban Water Supply**

- □A total of 356 samples collected
  - □158 Large towns with 87% compliance
  - □198 Small towns with 60% compliance
- ☐Deterioration in Small town's water supply quality continued



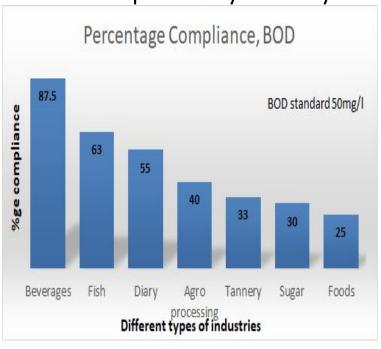
Compliance of Urban Water Supplies to Escherichia coli

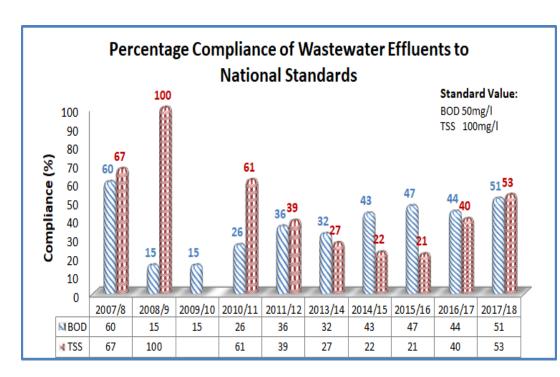
#### **Waste Water Quality**

- □ 66 Industrial and 17 municipal effluent samples taken.
  - BOD compliance at 51%
  - ☐ TSS compliance at 53%



Compliance by Industry



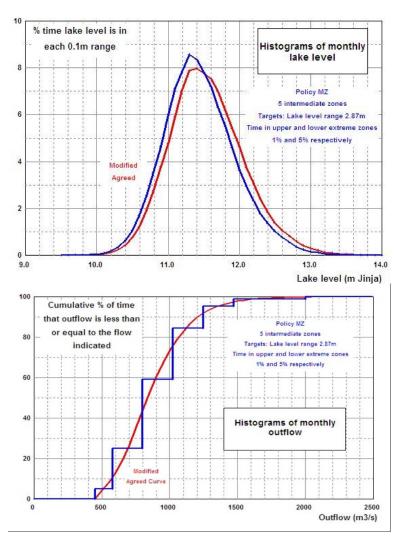


### Achievements under International and Transboundary Water Affairs



-Renegotiating the New Water Release and Abstraction policy for Lake Victoria Basin has been reopened

-Agreements & MoU's for use of shared rivers; Kagera, Sio and Malaba

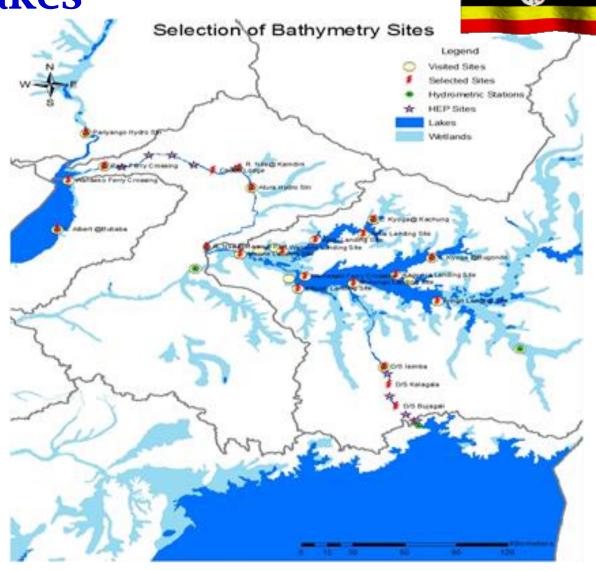


Recommended Policy B

Use of River Transboundary Rivers and Lakes

#### R. Nile in Uganda

- CFA discussions
- Development of Nile Water Allocation Tool 30% completed
- Bathymetric surveys for optimal use of River Nile in Uganda 60% completed



#### **Projects implementation**



#### □LEAF II Project Uganda – DRC

- -Policy and Lakes wide plans for comanagement of use of Water resources in Lakes Albert and Edward under fisheries under review and development;
- Construction of Albert Regional Water Quality Laboratory & Office Block at 54%;
- 15 borehole drilled 6 recommended for motorized pumps and 9 for hand pumps
- Construction of two (2) hydro-meteorological stations (River Waiga and River Nsonge) 30% completed

## Lake Victoria Environmental Management Project II –ended 31st December 2017

#### **Achievements**

- □ Completed procurement of mobile sewerage ponds maintenance equipment for the National Water and Sewage Corporation (NWSC).
- ☐ Constructed 35 Public sanitation facilities at landing sites, schools and markets to benefit 58,900 persons
- □ Completed construction of the model waste recycling plant for Kampala Capital City Authority Centre.
- □Constructed additional energy saving stoves in 114 schools with enrolment of 10,500 students
- ☐Bio fuel saving of 50-60%

#### Trans-boundary Projects; Studies/Negotiations to development



- ■**Nyimur** Multipurpose Water Resources Management and Development Project Uganda South Sudan
  - □ Feasibility Study, Environmental & Social Impact Assessment, Resettlement Action Plan and detailed designs at 85%;
  - □World Bank through Wfp has expressed interest to finance dev't
- □ Kabuyanda Multipurpose Water Resources Management and Development Project;
  - □ Feasibility Study, Environmental & Social Impact Assessment, Resettlement Action Plan and detailed designs completed;
  - □Wfp taken it up & World Bank has expressed interest to finance dev't
  - Angolola Multipurpose Water Resources Management and Development Project Uganda
    - Kenya
    - □ AfDB approval funding for detailed designs, ESIA and RAP studies.

#### Trans-boundary Projects; Studies/Negotiations to development

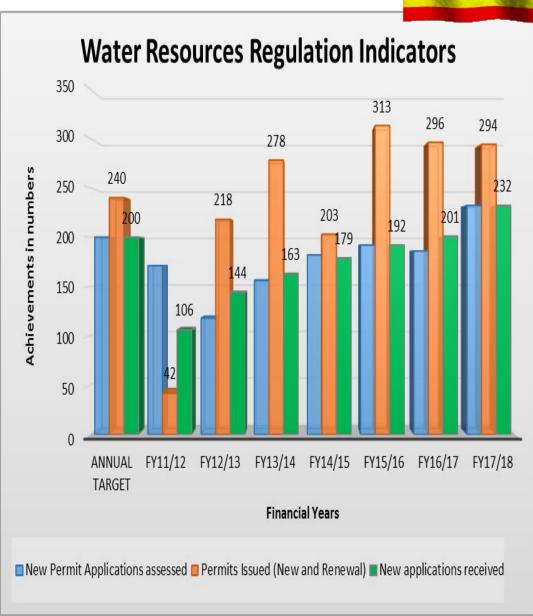


#### **Achievements**

- IWRM/Nakivubo Constructed Wetland
  - □ KFW approval funding for implementation.
  - □Kikagati & Nsongezi HPP on River Kagera
    - □ Kikagati development already started; Nsongezi attracted interest by Ug, TZ and Rwanda and now prioritized
  - ■Masaka-Mwanza interconnector at 400kV
    - □ NELSAP is mobilising funds to undertake feasibility study for Uganda and TZ and now prioritized

#### Permits applications and assessment

- 232 New permit applications were received and 201 assessed
- 294 permits (148 new and 146 renewal) were issued.
- The number of permit issued is almost the same as last years from 296 in FY 2016/17 to 294 in FY 2017/18



### Golden Indicator no. 11: Compliance to permit conditions

Type of permit	Permit Condition	Total No. of Permits monitored	No. of permits complying	(%) compliance FY2017/18
Waste water discharge	Effluent discharge	182	115	63
Surface water	Abstracting within permitted amount	249	200	78
Groundwater	Abstracting within permitted amount	730	553	76
Drilling	Quarterly submission of Borehole Completion Reports	55	53	96
Total		1,216	921	78

Compliance to Abstraction Permit conditions: improved from 73% to 77% compliance

Compliance to waste water discharge permit conditions: improved from 59% to 63%.

#### Implementation of catchment-based water resources

### CMPs translated into investments

management

•Multipurpose water supply system •Upper Sipi Gravity Flow Scheme and Middle Sipi irrigation scheme

•Lokok and Lokere CMPs -attracted funding from German Development Cooperation and the European Union's - Initiative for Northern Uganda (DINU) for Enhancing Climate Resilience through increased Water for Production Capacities in

**Karamoja**- on going and

• EURECCCA Project to increase the resilience of communities to flood risk and landslides in Awoja, Maziba and Aswa Catchments by promoting catchment based integrated, equitable and sustainable management of water and related resources

	WMZ	Catchment	Status of the Plan	Financial Year
	Albert	Mpanga	Finalized	2015
		Semliki	Finalized	2016
1		Ruhenzamyenda	Finalized	2015
		Albert	Finalized	2017
?		Kiiha	Ongoing	
l	Kyoga	Awoja	Finalized	2013
		Mpologoma	Finalized	2016
9		Victoria Nile	Finalized	2016
		Lokere	Finalized	2018
		Lokok	Finalized	2018
e	Upper Nile	Aswa	Finalized	2016
		Albert Nile	Finalized	2016
	Victoria	Rwizi	Finalized	2017
		Maziba	Finalized	2015
		Katonga	Finalized	2018



### **Emerging Issues and threats on Water Resources**

☐ Cage fish farming ☐ Water weed in the Nile river system ☐ Impacts of Oil and Gas (heavy metals in ground water) □Lack of a clear framework for ownership, construction, management and operation of transboundary infrastructure projects □Influx of refugees in the country putting further stress on Water Resources; □Increased/high costs for data transmission



#### Recommendations

- □Up scaling implementation catchment planning and water source protection guidelines, and operationalizing the 3% contribution for water source protection
- □Satellite transmission, as cheaper alternative be adopted for future stations.
- ☐ Strengthening enforcement of compliance to the laws and regulation
- ☐ Carry out comprehensive assessments of water resources in the oil and gas regions

